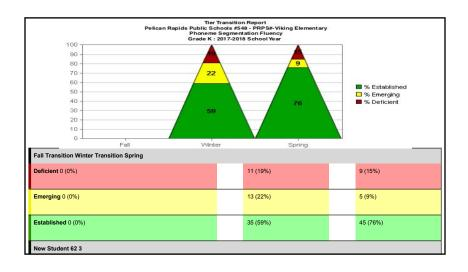
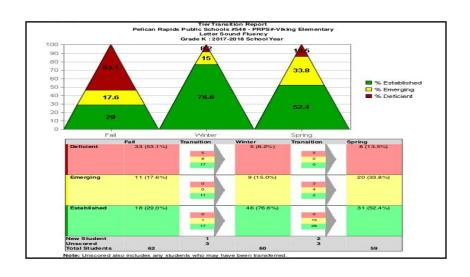
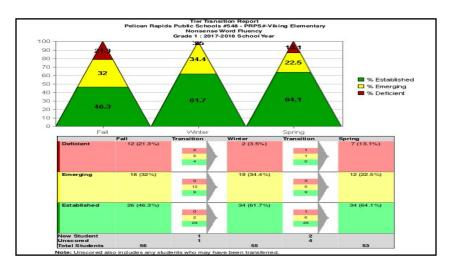
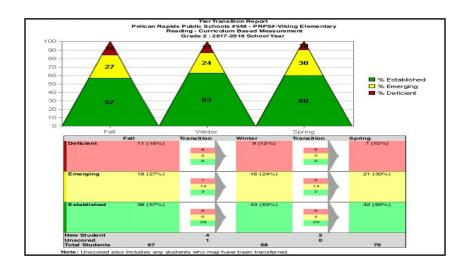
THE VES Key Indicators 2017-2018

June 2018









STAR Reading Data (Spring 2018)

Grade	Fall '17 Proficiency	Spring '18 Proficiency	
3rd	43.9%	60%	
4th	40%	47%	
5th	50%	46%	
6th	43%	49%	

School-wide WIG

WIG

The students of THE Viking Elementary School will read 1,500,000 pages from October 1st to May 15th.

Result

Students read a total of 1,502,467 pages

STAR Math Data (Spring 2018)

Grade	Fall '17 Proficiency	Spring '18 Proficiency	
3rd	53%	64%	
4th	54%	77%	
5th	51%	47%	
6th	51%	65%	

AVMR

-Advantage Math Recovery is a Math intervention focus on:

- Forward Number Word Sequence
- Backward Number Word Sequence
- Number Identification
- Structuring Numbers
- Addition & Subtraction
- Place Value
- Multiplication & Division

AVMR Results

	FNWS	BNWS	NID	SN	A/S
К	90.3%	87.1%	74.2%	57.4%	
1st	89.5%	72.7%	80%	47.3%	61.8%
2nd	95.6%	86.8%	92.6%	47.1% (32.4% at L4)	22.9% (14.6% at L4)

ELL Proficiency (ACCESS)

- ★ 89% (80/91) of ELL students increased at least 1 Level from last school year (grades 1-6)
 - o 100% (19/19) of 1st grade ELL student
 - o 100% (13/13) of 5th grade ELL students

Service Learning Projects

- Canned Food Drive
- Pennies for Patience
- ☐ Pelican Valley Nursing Home visits